

Modular Cooking Range Line thermaline 85 - 800 mm Electric Warming Cabinet with 2 doors, GN conform, 1 Side (H2)

ITEM #
MODEL #
NAME #
SIS #
AIA #



588653 (MB4HCAHOAO)

Electric warming cabinet with 2 doors, one-side operated, GN - H2

Short Form Specification

Item No.

800 mm wide warming cabinet with 2 doors, constructed according to DIN 18860_2 with 70 mm recessed plinth. Internal frame for heavy duty sturdiness in 2 mm and 3 mm in 1.4301 (AISI 304). 2 mm top in 1.4301 (AISI 304). Flat surface construction, easily cle

Main Features

- All major components may be easily accessed from the front.
- THERMODUL connection system creates a seamless work top when units are connected to each other thus avoiding soil penetrating vital components and facilitating the removal of units in case of replacement or service.
- Temperature in the cupboard can be set through a thermostat to suit different requirements. The maximum temperature is 110° C.
- Unit constructed according to DIN 18860_2 with 70 mm recessed plinth.
- [NOTTRANSLATED]

Construction

- IPX5 water resistance certification.
- 2 mm top in 1.4301 (AISI 304).
- Flat surface construction with minimal hidden areas to easily clean all surfaces
- Storage space in the base of the appliance accepts GN1/1 containers.
- Internal frame for heavy duty sturdiness in stainless steel.

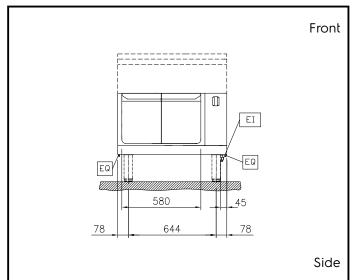
Optional Accessories

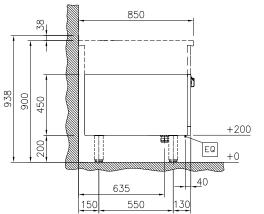
 Stainless steel front kicking strip, 800mm width 	PNC 912634	
 Stainless steel side kicking strip left and right, wall mounted, 850mm width 	PNC 912659	
 Stainless steel side kicking strip left and right, back-to-back, 1700mm width 	PNC 912662	
 Stainless steel side panel (12mm) 850x700mm, right side, against wall 	PNC 913003	
 Stainless steel side panel (12mm) 850x700mm, left side, against wall 	PNC 913004	
- NOTTRANSLATED -	PNC 913234	
- NOTTRANSLATED -	PNC 913244	
- NOTTRANSLATED -	PNC 913261	
- NOTTRANSLATED -	PNC 913262	
- NOTTRANSLATED -	PNC 913281	
- NOTTRANSLATED -	PNC 913670	
- NOTTRANSLATED -	PNC 913686	

APPROVAL:

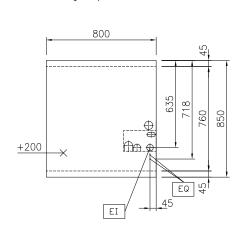








El = Electrical inlet (power)



Key Information:

External dimensions, Width:

588653 (MB4HCAHOAO) 800 mm External dimensions, Depth: 850 mm External dimensions, Height: 450 mm

Cupboard Cavity Dimensions

(width): 580 mm

Cupboard Cavity Dimensions

(height):

Cupboard Cavity Dimensions

330 mm

(depth):715 mmCabinet temperature range:30-110 °CNet weight:29 kg

Sustainability

Top

Current consumption: 5 Amps

